







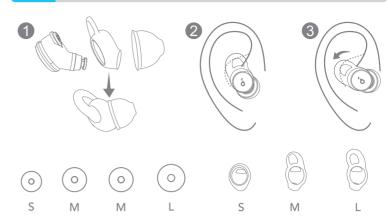




Download the soundcore app to customize controls, listen to soothing sounds, manage your sleep, update firmware, and explore more.

If your earbuds cannot connect with the soundcore app, update it to the latest version in your mobile app store.

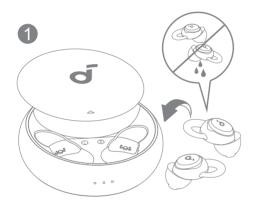
WEARING



Choose the ear tips and ear wings that fit your ears best. Twist the earbuds until the ear wings are wedged against the ridge of your ears.

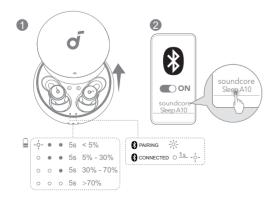
4

CHARGING



- 1. Place the earbuds in the charging case and close it.
- Fully dry off the earbuds and the USB charging port before charging.
- 2. Connect the charging case to the power supply by using an original or certified USB-C charging cable.
- It is recommended that you charge the earbuds with a 5V charger (not included).
- Fully charge both the earbuds and the charging case before the first use.

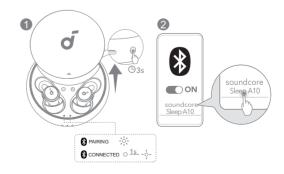
(') POWERING ON & PAIRING



Open the charging case, the earbuds will automatically power on and enter pairing mode.

Select "soundcore Sleep A10" on your device's Bluetooth list to connect.

RE-PAIRING



Pairing with another device: Place the earbuds in the charging case and leave the case open. Press and hold the button on the case for 3 seconds to enter pairing mode.

SELECTING LISTENING MODE



You can switch between Music Mode and Sleep Mode via the soundcore app or by tapping the left earbud twice.



- Music Mode: Play soothing sounds from soundcore app, or connect to your favorite apps for more audio content.
- Sleep Mode: Listen to the soothing sounds downloaded onto your earbuds without having to interact with apps.



SMART VOLUME CONTROL



Sleep A10 adopts noise masking instead of noise cancelling. Noise masking covers up noise with selected sounds, while noise cancelling offsets noise using sound waves.



You can enable Smart Volume Control to adjust volume automatically depending on the noise levels. This feature is only available in Sleep Mode.



SLEEP DETECTION





- Sleep Monitoring: The earbuds can monitor your sleep and provide a sleep quality report.
- Smart Switch: Enable this feature to automatically switch to Sleep Mode when you fall asleep.

₩ CONTROLS









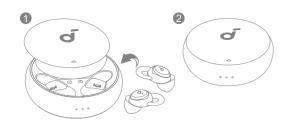




You can customize more controls in the soundcore app. Please note that Sleep A10 does not have a touchpad so you need to double-tap with a bit of force for it to recognize the command.

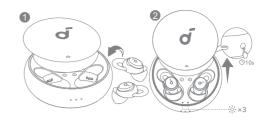
| 22 | Switch listening modes (Music Mode / Sleep Mode) | Tap twice firmly (L) |
|----|---|----------------------|
| F | Play / Pause | Tap twice firmly (R) |

(') POWERING OFF



To power off, place the earbuds in the charging case and close it. The earbuds will automatically power off after 10 minutes if they are not connected. The duration can be set in the soundcore app.

RESET

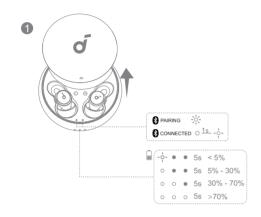


Reset if the earbuds have issues pairing with each other or with other devices.

Delete the pairing history from your Bluetooth device first. Place the earbuds in the charging case and leave the case open. Press and hold the button on the charging case for 10 seconds until the LED indicators rapidly flash white 3 times.

-)-

LED LIGHT GUIDE



- Flashing white rapidly
- - Flashing white slowly
- O Steady white
- Light off

1

FIRMWARE UPDATE



You will be informed once the new version of firmware is detected when you connect the earbuds with the app. Ensure the earbuds are placed in the charging case and the case remains open until the firmware update is completed. During the update, ensure the earbuds are being charged and avoid any usage.



SPECS

Specifications are subject to change without notice.

| Input | 5V 0.5A |
|----------------------------|--|
| Rated output power | 2.2mW |
| Battery capacity | 25mAh x 2 (earbuds); 580mAh (charging case) |
| Charging time | Up to 2 hours |
| Playtime (Music Mode) | Up to 6 hours (Total 47 hours with the charging case) |
| Playtime (Sleep Mode) | Up to 10 hours (Total 80 hours with the charging case) |
| Driver unit | 5mm dynamic driver |
| Frequency response | 20Hz - 20kHz |
| Impedance | 16Ω |
| Waterproof level (earbuds) | IPX4 |
| Bluetooth version | 5.2 |
| Bluetooth range | 10m / 33ft |

Phone call function is not supported on soundcore Sleep A10. Please use your mobile phone to answer a call.